United Way of Alamance County Grant Workshop

Sally Gordon, Director of Mission Advancement/Interim President

LIVE UNITED®



Agenda

Introductions
UWAC Mission & Programs
Timeline/Application Components
Grant Software Training











United Way Mission & Vision



Mission
To radically decrease the number of families in poverty by advancing social equity practices that promote social mobility and provide opportunities that build a resilient community

Vision
Reimagining Alamance County:
We envision a
community that comes together
to eliminate barriers, eradicate
inequities, and end poverty.



Tax Time



Free income tax preparation and filing \$58,000 or less in annual income
Volunteer-run program

Previous Tax Year:
720 returns completed
\$600,000 in refunds
\$108,000+ saved in tax preparation fees





Resource Navigation/211

NC 211 is free, confidential, and available in most languages

Call specialists are available 24/7/365

4,712 calls from Alamance County in the past year

Top caller needs are housing/rent, utilities, and income assistance

Candy Snyder, Community Engagement Manager
Resource navigation, public benefits assistance
Community Guide







Housing Work



Housing Strategy Manager, Titan Barksdale
Policy and advocacy work
Improving provider relationships and system of care
Housing Advisory Committee/monthly provider meetings/local Minister's
Eviction prevention programming
Community education and awareness building



Community Council

We believe our community is stronger when everyone works together. Community Council unites various sectors to address critical needs, promote volunteerism, and connect resources.

Daily nonprofit blog

Monthly meetings- networking, various speakers, volunteer recognition

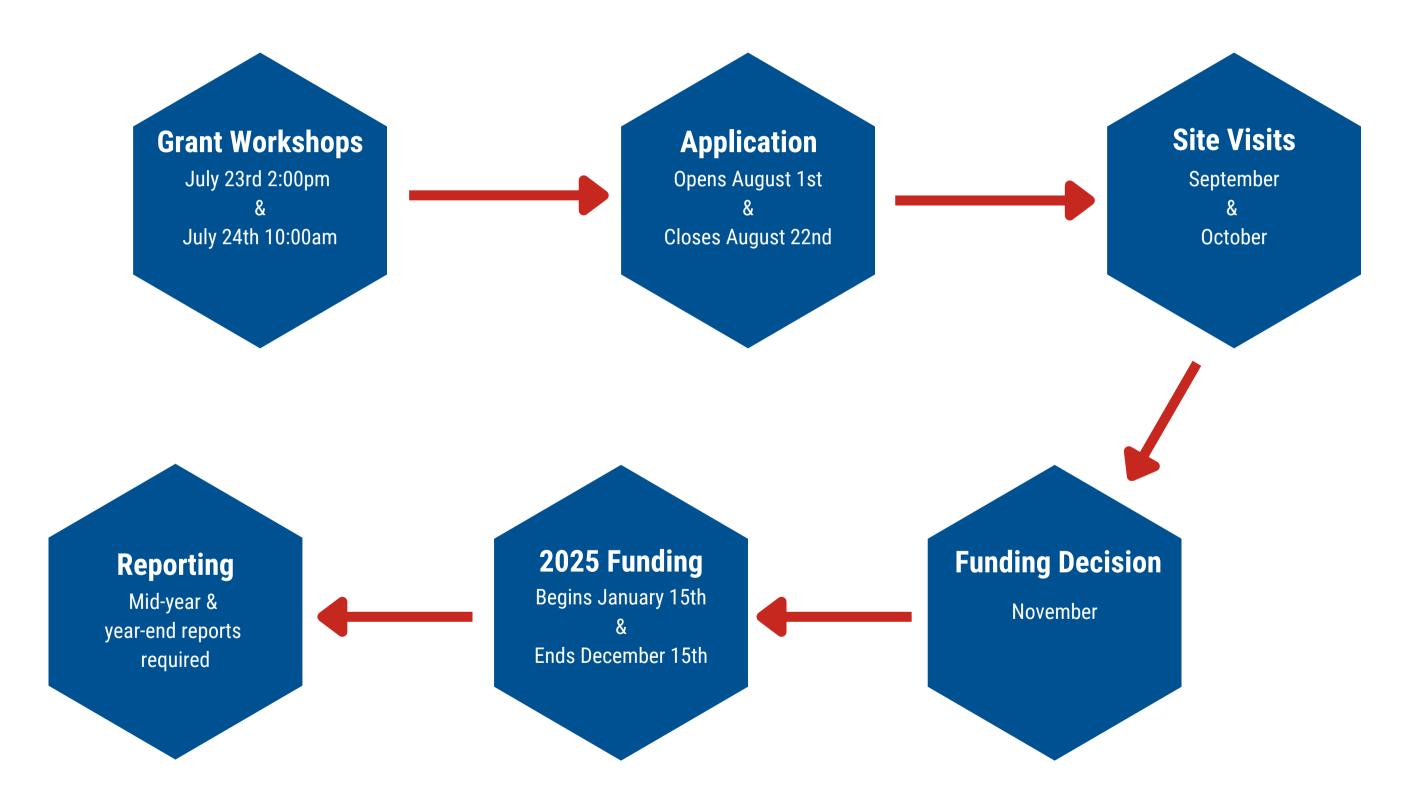




Questions about United Way's work?



United Way of Alamance County's 2025 Grant Timeline





Grant Eligibility

Local public agencies, 501c3 nonprofit organizations, and government authorities may submit one application by the deadline

Previous grantees must be in good standing in order to reapply, i.e. timely and complete reporting, attending workshops

Programs should be based on local data and serve individuals living in Alamance County

Proposals may be in the planning and/or implementation stage

Preference is given to agencies that:
Collaborate with other initiatives and nonprofits and form new relationships
Actively working to eliminate disparities with an equity lens
Engage community members, especially those whose voices have traditionally been marginalized
Has strong outreach techniques to reach vulnerable, underserved, or marginalized populations





Poverty Reduction

Supporting basic human needs/essential services: housing, food, healthcare, opportunities for economic mobility

Traditionally excluded communities

Reducing disparities and negative health outcomes

Improving resource coordination





Application Components

Organization information **Affirmations Program information Program details** Program demographics **Financial information**



Framing Your Proposal

How does your program directly or indirectly support access to basic needs?

What other agencies/nonprofits do you frequently collaborate with?

How does your agency reduce barriers to create equitable access to your services?

How do you involve the community in decision-making or program creation?

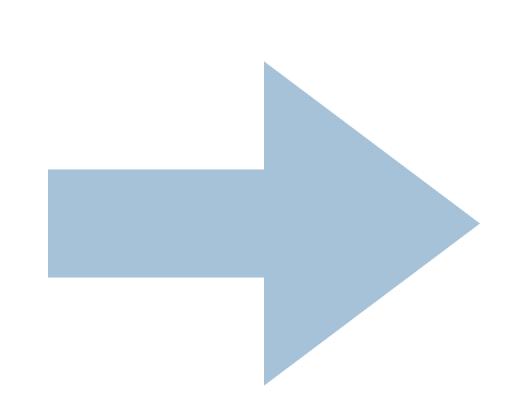


All agencies (returning or new) must meet or talk with Sally about their proposal before submitting

Identifying Goals & Outcomes

Program Goal

Goals provide programmatic direction, such as an expected outcome that a program is designed to address, these are not measurable -- they set an ideal to work toward. What does your program intend to accomplish? How does your goal align with United Way's priorities?



How does your goal and outcome(s) relate to the problem you are addressing?

Measured Outcome(s)

Provide the desired outcomes your program is attempting to achieve. They should be based on the goal. The outcome(s) must be measurable, time-oriented, specific, and lead to accomplishing a stated goal(s). They should include directional terms (increase, decrease, improve, reduce, etc.), along with the percentage change that is projected to achieve the outcome. You must state at least one measurable outcome (can state multiple).




Program Budget

PDF, DOC, XLS, is acceptable

High level breakdown of the program

Salaries, trainings, supplies, etc.




If your agency experiences budget changes, leadership changes, or other unforeseen circumstances, please inform Sally ASAP



Site Visits

Grant Review Team volunteers and UW staff
Brief application overview
Tour of facility/space, meet staff
Information not in the application



A link to sign-up for a site visit will be in the confirmation email of the application submission

Questions about the application?

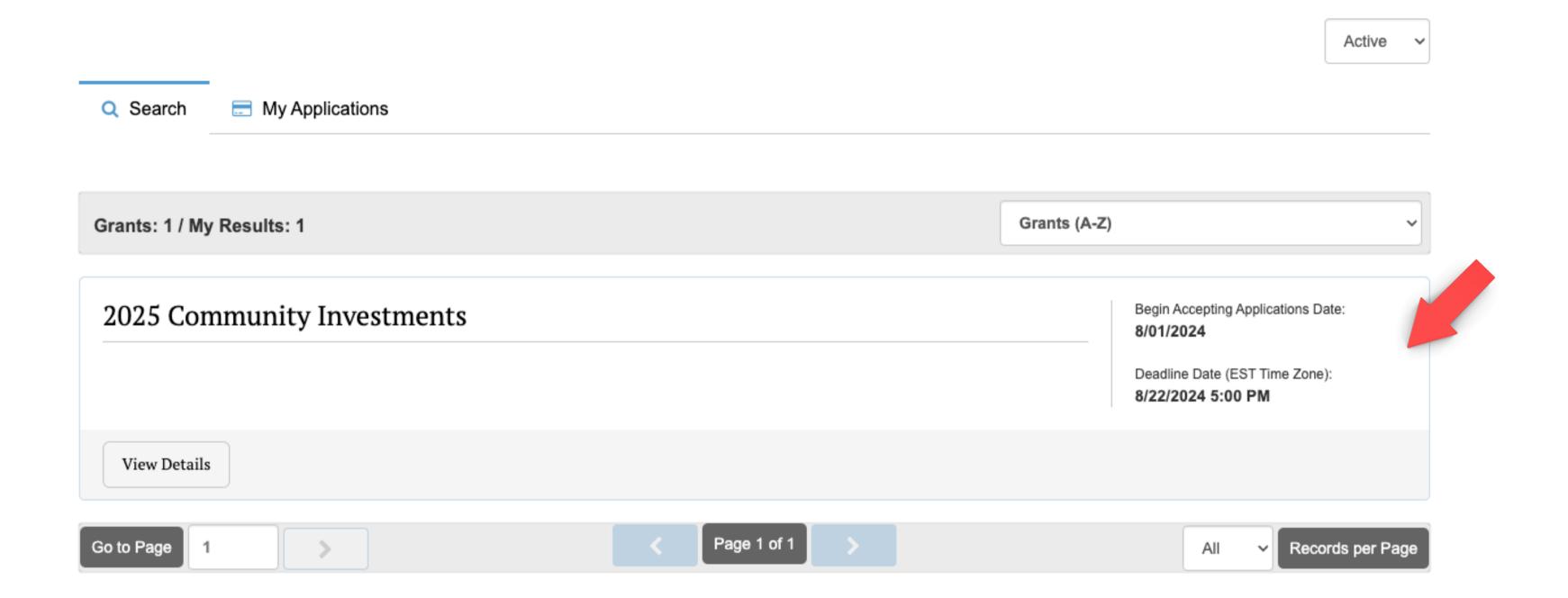






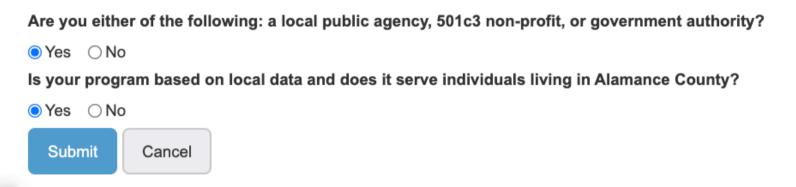
Login	Welcome to the United Way of Alamance County Grants Sit
	New Applicants/First Time Users
Email	Click the "Create New Account" button below and complete the requested information. Your account will be created and tied to your email address.
Please enter Username	NOTE: If you are applying for funding for different organizations, you must create a separate account for each separate organization that you apply for.
Password	Existing Applicants
Please enter the Password	Enter your Username and Password to complete the application. (This is your email address and password used to set up your account.)
Forgot Password?	Forgot Password
Login Cancel	Click on "Forgot Password enter your login email address to reset the password. An email will be sent you to reset your password, another email will be sent to confirm the change
	Create New Account







Pre-Qualification Questions





Import Responses From Existing Applications

Add Collaborator

View Comments

Preview Application

Final Review and Submit

Thank you for your interest in the **United Way of Alamance County** grant opportunities. Welcome to your Dashboard. From here you will be able to view all sections of your grants application and the status of each section as it is completed.

Important Instructions:


- When you see a blue information icon (1), just hover over it to view the tip.
- · Click on any section and fill in the answers to questions as they are presented on the page.
- Each section below must read 100% in order to submit your application. If a section does not read 100%, there are unanswered required question(s) in that section. Please check carefully for missed items.
- When you are ready to submit click the Final Review and Submit button. You will check a small checkbox and verify that your attachments have uploaded successfully and the application contains all necessary information. If it does not, it will give you a message.

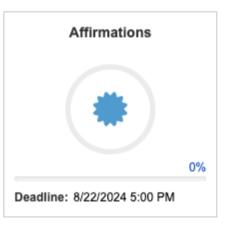
Note: The file size for each document uploaded should not exceed 10mb/upload.

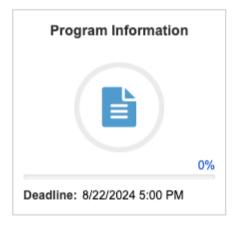
Save your work as you go!

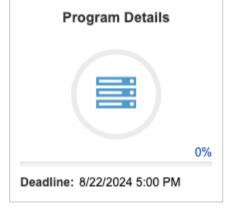
You have the option to save your work and submit the application at a later time. Be sure to click the Save/Save and Return to Dashboard button at the bottom of each section to save your work. Also, there is a timeout feature for security purposes. If the page remains idle for 10 minutes, your work may not be saved, and you will be required to log in again.

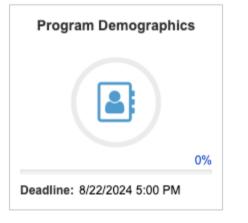
*Indicates required field

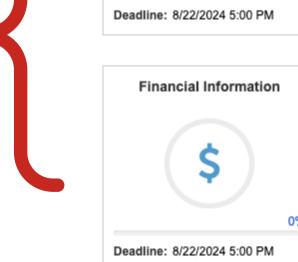




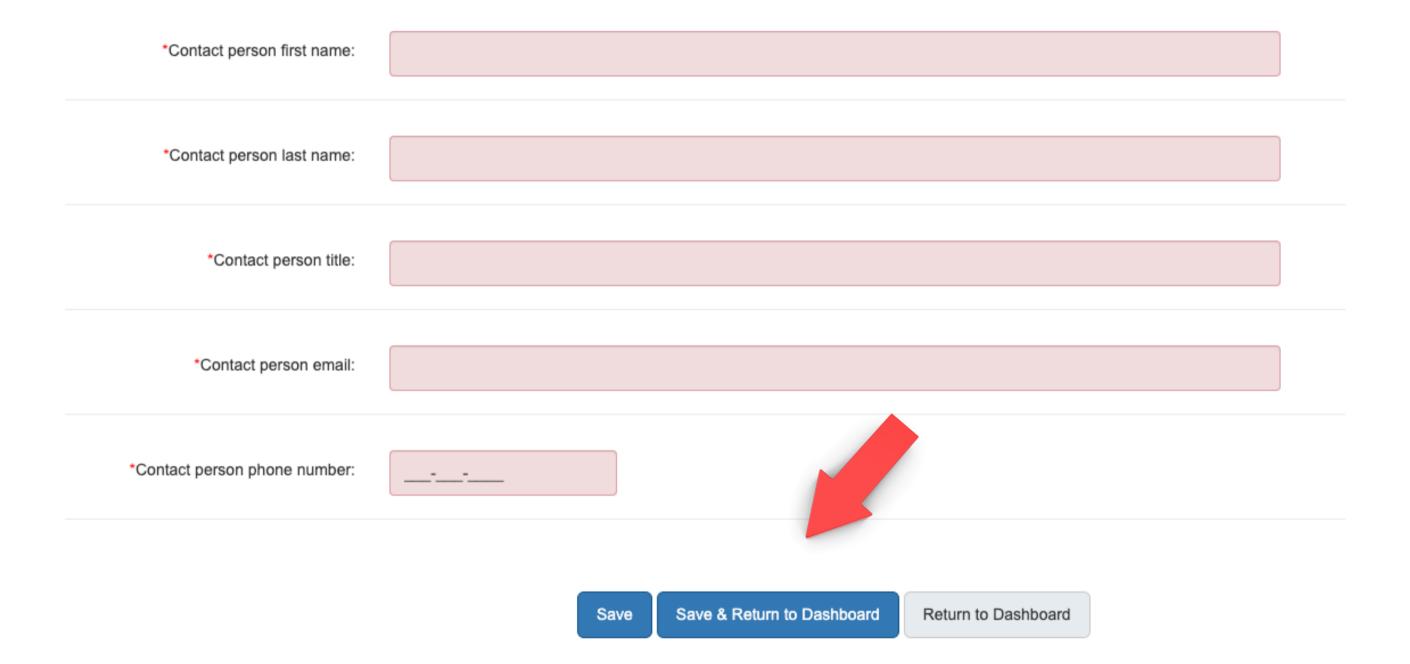


















Thank you for your interest in the **United Way of Alamance County** grant opportunities. Welcome to your Dashboard. From here you will be able to view all sections of your grants application and the status of each section as it is completed.

Important Instructions:

- When you see a blue information icon (1), just hover over it to view the tip.
- Click on any section and fill in the answers to questions as they are presented on the page.
- Each section below must read 100% in order to submit your application. If a section does not read 100%, there are unanswered required question(s) in that section. Please check carefully for missed items.
- When you are ready to submit click the Final Review and Submit button. You will check a small checkbox and verify that your attachments have uploaded successfully and the application contains all necessary information. If it does not, it will give you a message.

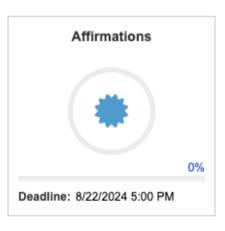
Note: The file size for each document uploaded should not exceed 10mb/upload.

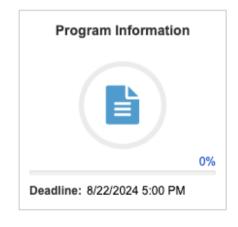
Save your work as you go!

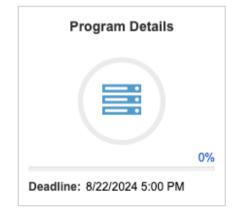
You have the option to save your work and submit the application at a later time. Be sure to click the Save/Save and Return to Dashboard button at the bottom of each section to save your work. Also, there is a timeout feature for security purposes. If the page remains idle for 10 minutes, your work may not be saved, and you will be required to log in again.

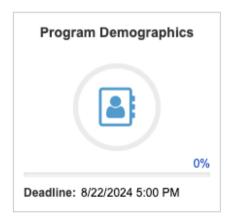
*Indicates required field
















Questions?

Sally Gordon
Director of Mission Advancement/Interim President
sgordon@uwalamance.org
336-560-2548

